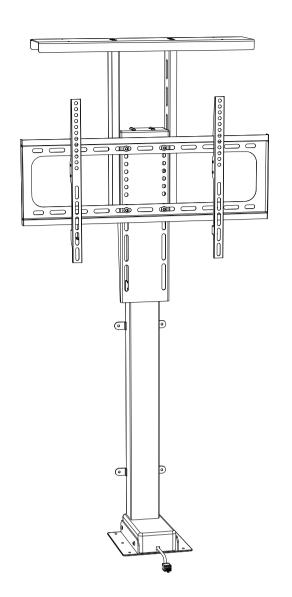
INSTALLATION INSTRUCTION

Model No: CT-MCD-FM102





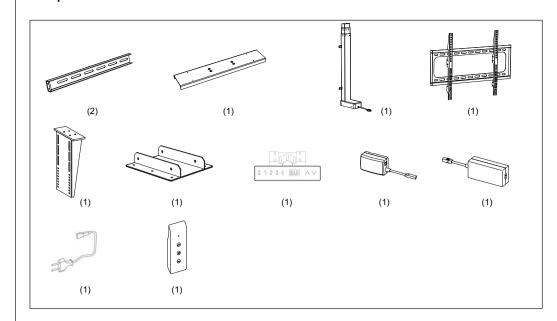




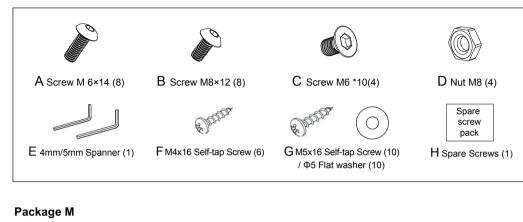


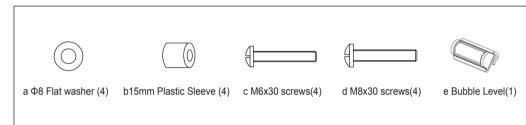
CAUTION: DO NOT EXCEED MAXIMUM LISTED WEIGHT CAPACITY. SERIOUS INJURY OR PROPERTY DAMAGE MAY OCCUR!

Component Parts

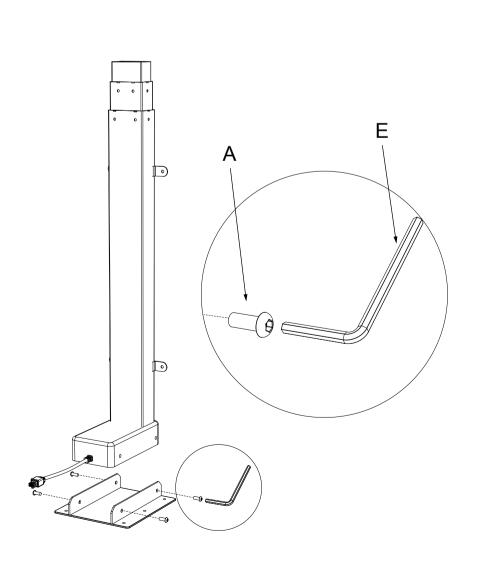


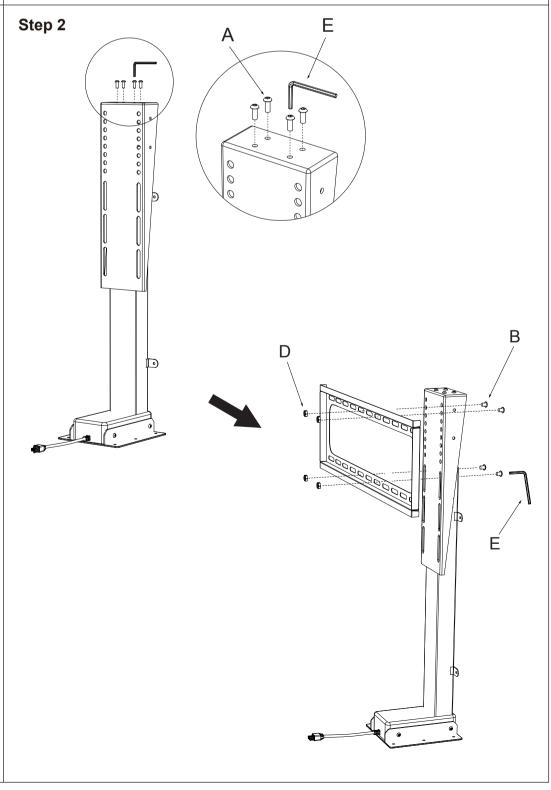
Screws List

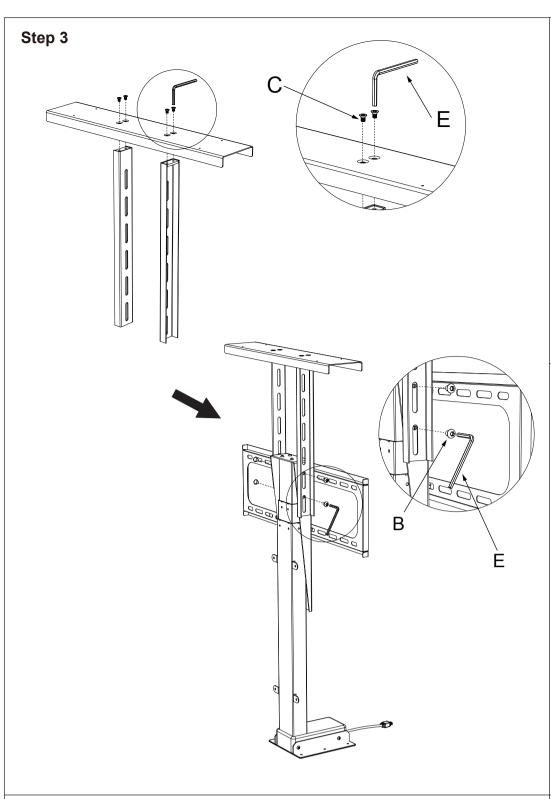


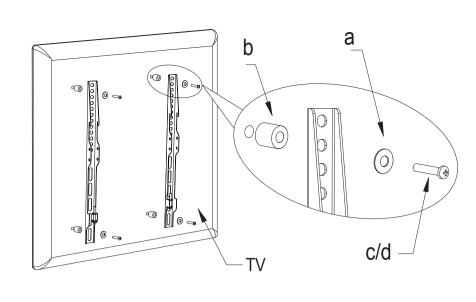


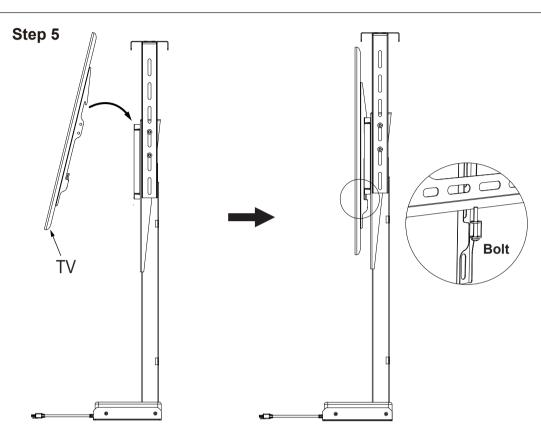


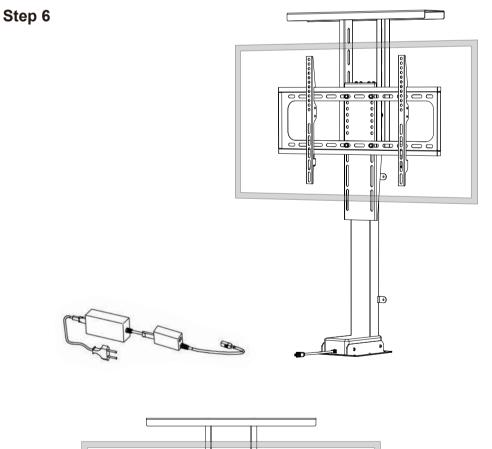












⊚

▣

1. Button Explanation

Step 4

Remote Controller Indicator Light Rising Button Stop Button Down Button

2 Remote Controller Matching

Please hold the "upwards" button before you connecting power. Then you will listen 'didi' sound. Then loose it. You can use the remote controller freely.

3. Reset Operation

After successful connection between control system and Lift Column,please hold the Down Button" or several seconds,the system enters initialization mode. Then remove handset until handset of LED display shows number(height).

4. Stopping Operation of Column during Running

Remote Control: When the column during rising, you want to stop it, then you can press the button" the column will stop to rise. And if necessary to stop the column during the descent, you can press the button" ", it will stop to go down.

5. Memory Setting Operation

Handset:Touch "S" button,indicator show "S-",meanwhile "S- " flicker,at the same time touch "1-4" button to reserve this position to relative "1-4",four memory positions can reserve.

6. Over Temperature Protection

When Lift Column keep working continuously over 3~4 cycles running,control box is under over temperature protection,meanwhile display shows "HOT".It is a signal of automatic alarm,thus handset and remote controller cannot work.18 mins later,digital show actually height,work properly.

(Another operation:Cut off until the indicator of adapter turned off and plug in again to unlock the protection on emergency situation,but it will affect the control system)

7. Notice

- 1. This product must be used in accordance with technical parameters;
- 2. Please keep away from corrosive gas and dusty environment, pay attention to waterproof.

 $Remark: The\ TV\ Lift\ can\ work\ normally\ after\ doing\ RESET\ operation\ when\ handset\ show\ "RST".$